

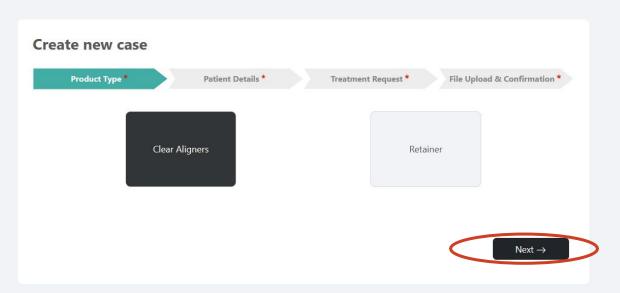




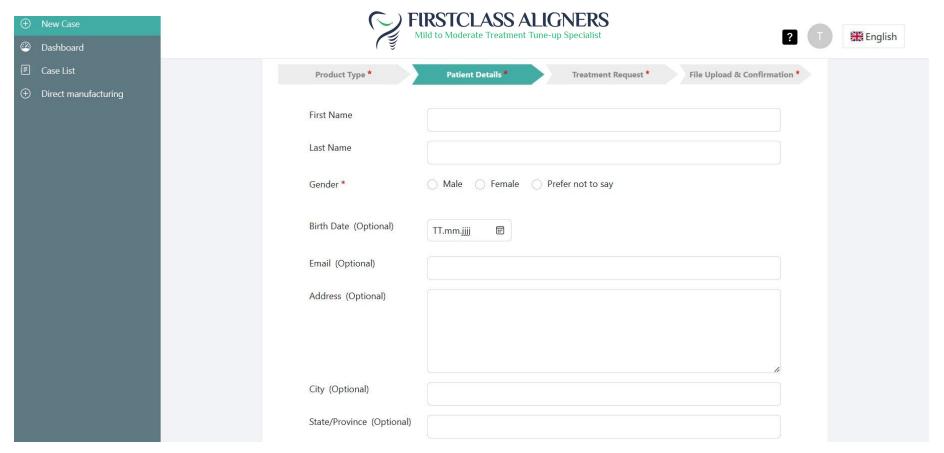




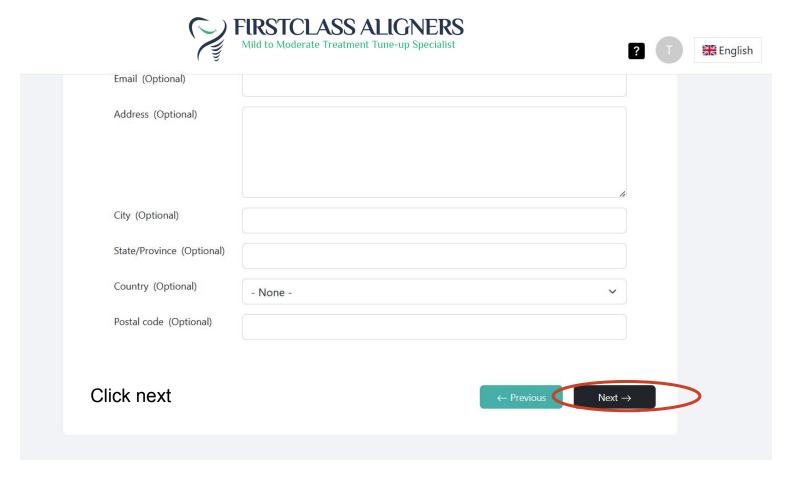
- New Case
- Dashboard
- Case List
- ① Direct manufacturing



Select "Clear Aligners" and click next



Enter patient information

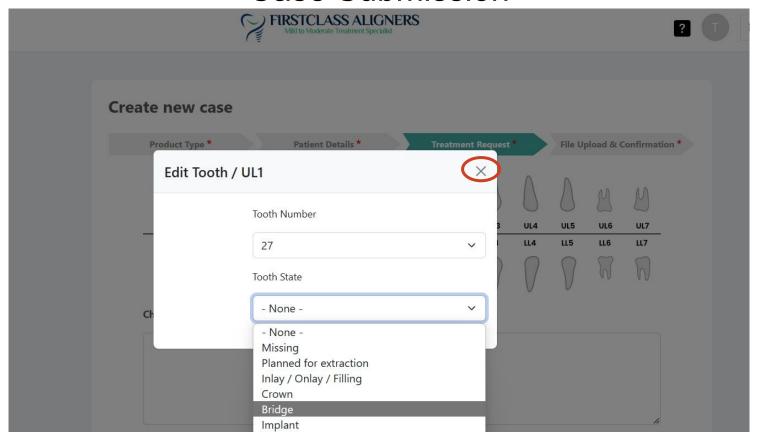






	onfirmation	load & C	File U	*	Request	reatment	Т		etails *	Patient C			Type *	Product
UR7 UR6 UR5 UR4 UR3 UR2 UR1 UL1 UL2 UL3 UL4 UL5 UL6 UL7													UR6	UR7
LR7 LR6 LR5 LR4 LR3 LR2 LR1 LL1 LL2 LL3 LL4 LL5 LL6 LL7			LL5		LIT3			LR1	LR2	LR3	LR4	LR5		
Chief Complains													mplains	Chief Co

Select a tooth by clicking on it (optional)



Select State and click x to save





UR7 UR6 UR5 UR4 UR3 UR2 UR1 UL1 UL2 UL3 UL4 UL5 UL6 UL7 LR7 LR6 LR5 LR4 LR3 LR2 LR1 LL1 LL2 LL3 LL4 LL5 LL6 LL7 Chief Complains	M	<u>M</u>		0	0				M	\bowtie
		1205-0000001	0.00.00000	1300, 1100	200000000000000000000000000000000000000			 		
Chief Complains	\bigcirc	W	0					0	W	M
	Chief Co	omplains								

It is marked green when saved





Treatment Request *	
Treat *	⊕ Both arches ○ Upper Jaw ○ Lower Jaw
Treatment Type	○ N/A ○ 3-3 Social Smile ○ 5-5 Pre molar to pre molar ® 7-7 Full Treatment
Overjet *	○ Maintain ● Improve
Overbite *	○ Maintain ● Improve
Midline *	○ Maintain ● Improve
IPR*	○ Yes ○ No ® As recomended
Attachments *	○ Yes ○ No ● As recomended
Retainers	○ N/A ○ Yes ○ No
Software for treatment plan	○ N/A Onyx Ony
Comment	

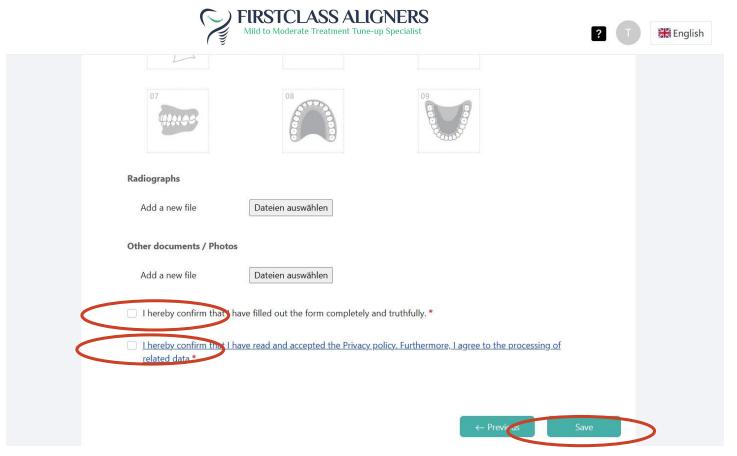
Select all requests for Treatment Plan and click next

English



Create new case				
Product Type *	Patient Details *	Treatment Request *	File Upload & Confirmation *	
Files *				
Impression Type *	● Intraoral Scan O Deski	top Scan		
Upper scan(.stl)	Datei auswählen			
Lower scan(.stl)	Datei auswählen			
Bite scan(.stl)	Datei auswählen			
The upload of a bite scan is rec	ommended for more accuracy			
Clinical Photos (Please click o	on the images below to uploa	ad photos)		
01	02	03		
1.				

Upload scans (STL only) and clinical photos in the according field (min. 5 intraoral pictures)



Tick both boxes and click save







English

Dashboard > Case List

Case 106 has been created. Please check the information for completeness and correctness and release the case for planning by clicking on 'Submit case'.

Case Test Patient has been created.

Submit case

Edit Drafted Case

Delete Case

X

Patient number:

8c18334b-eef7-4e29-9895-23a928848344

Case ID:

106 N/A

Original Case:

Test Patient

Patient Name:

Year of birth:

Doctor Name:

Test User

Current status:

New 7-7 Full Treatment

Treatment Type: Created At :

12-07-2023 11:09 12-07-2023 11:10

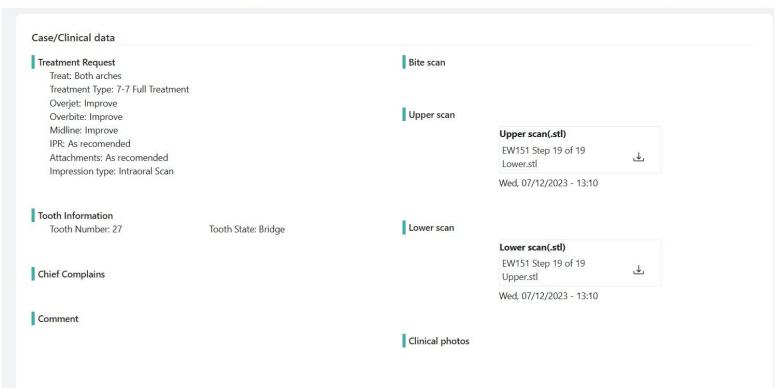
Updated At: Accepted At:

Not accepted

Case is saved as draft now

English





When scrolling down you can review uploads and requests









Dashboard > Case List

Case 106 has been created. Please check the information for completeness and correctness and release the case for planning by clicking on 'Submit case'.

Case <u>Test Patient</u> has been created.







Patient number :

8c18334b-eef7-4e29-9895-23a928848344

Case ID:

106

Original Case:

N/A

Patient Name:

Test Patient

Year of birth:

Test User

Doctor Name : To Current status : N

New 7-7 Full Treatment

Treatment Type : Created At :

12-07-2023 11:09

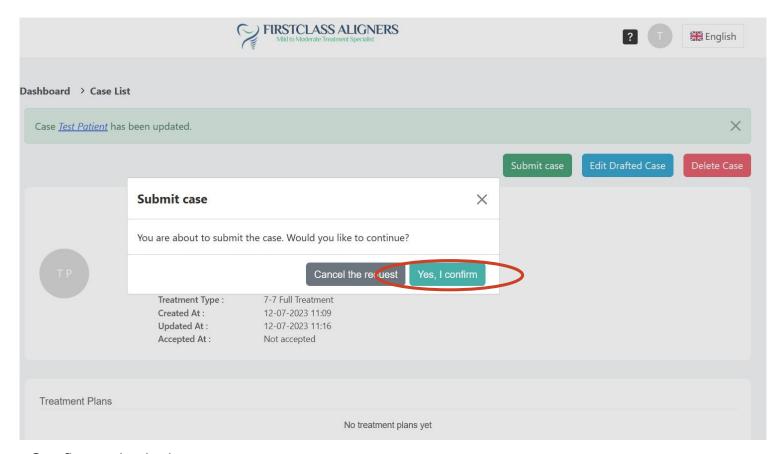
Updated At :

12-07-2023 11:10

Accepted At:

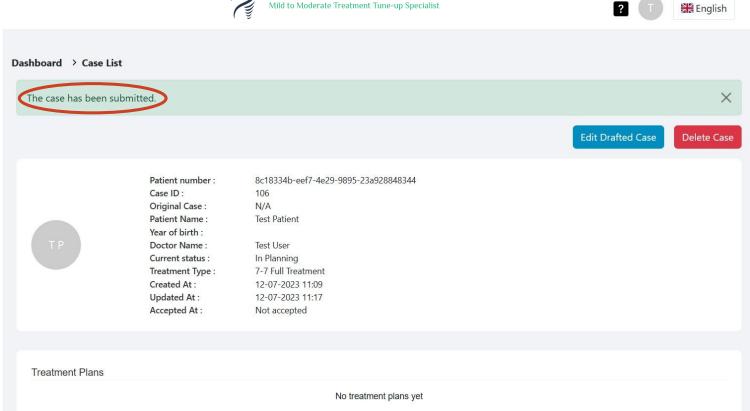
Not accepted

Click Submit case in order to receive treatment plan

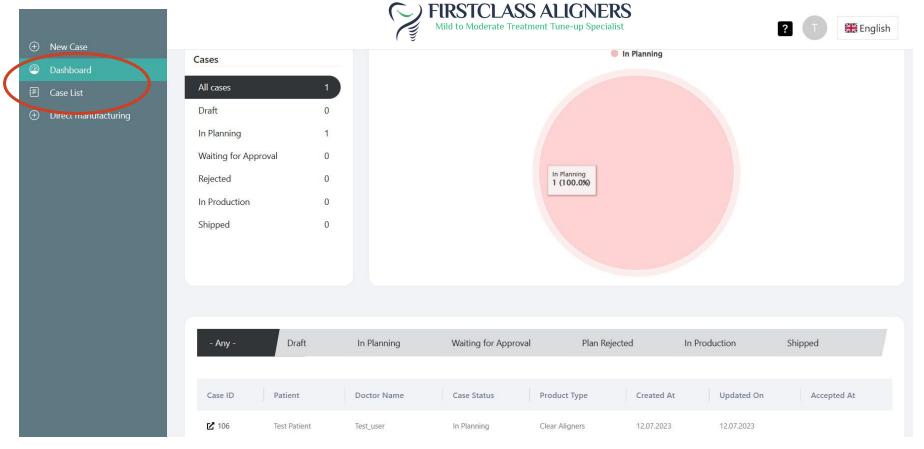


Confirm submission





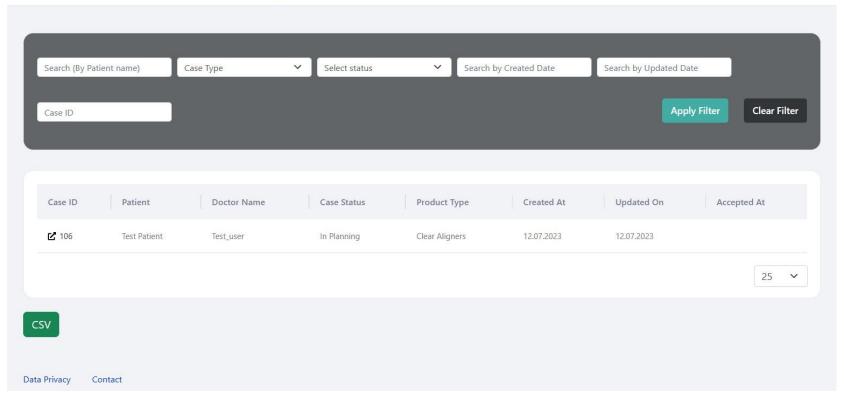
Case List



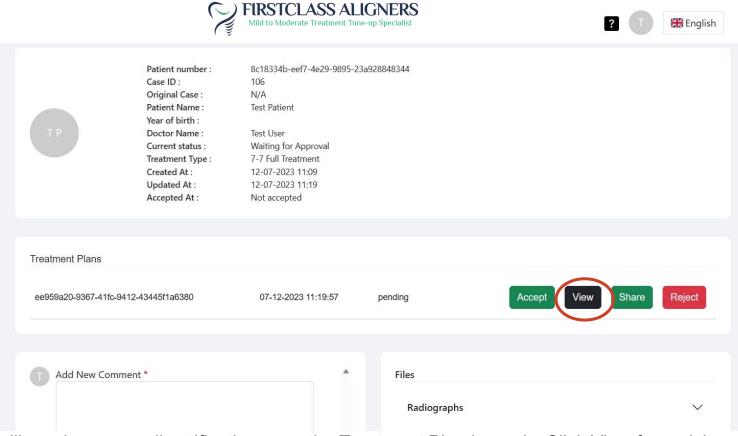
In order to review all existing cases you can click on Case List



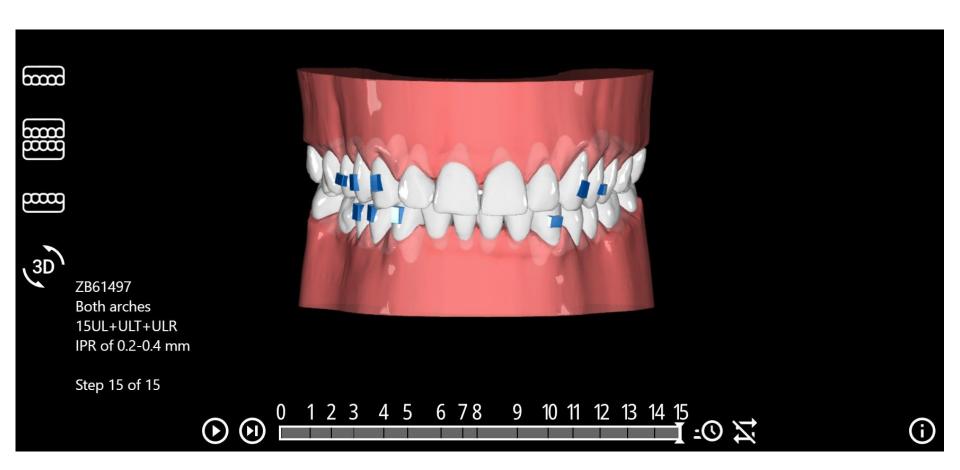


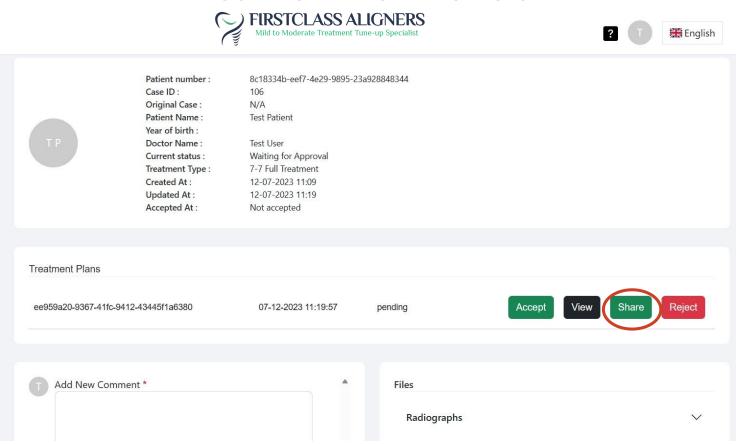


You can filter all your cases in the case list. In order to open a case, click on the Case ID

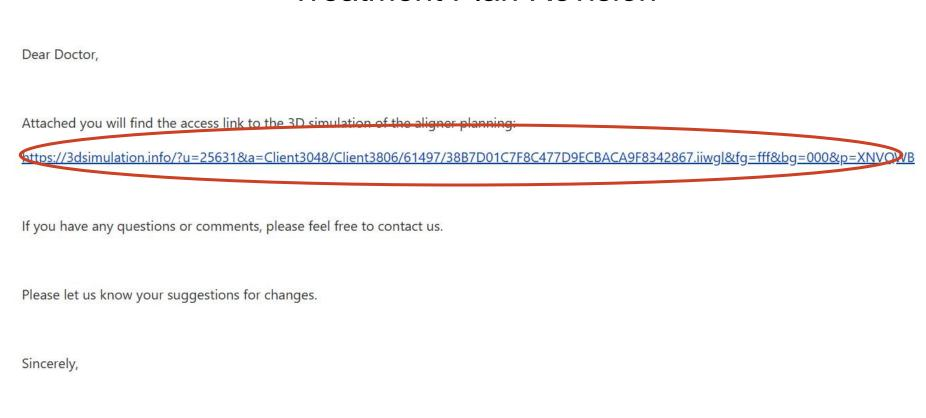


You will receive an email notification once the Treatment Plan is ready. Click View for revision.



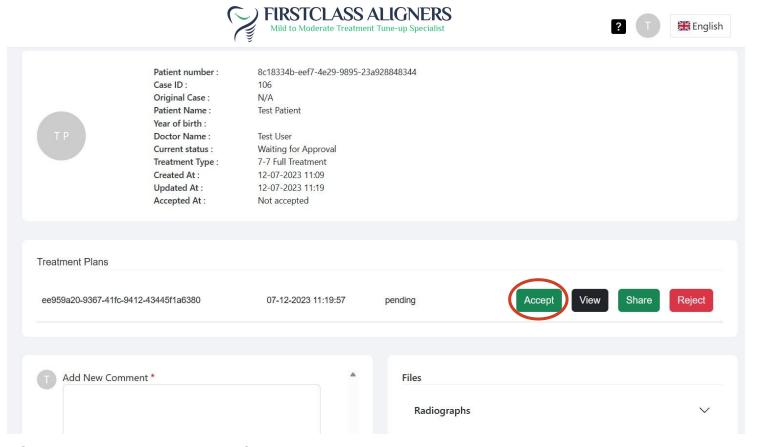


In order to share the simulation with the patient, click the share button

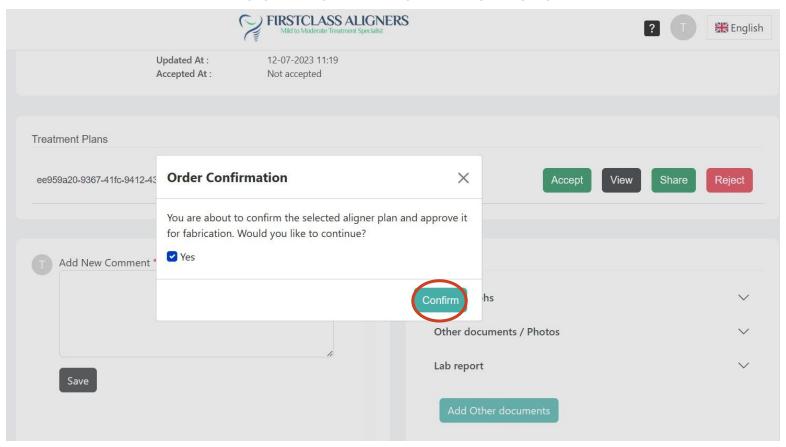


Copy the link and send to patient. Patient can open link on PC, Laptop, Smart Phone, Tablet

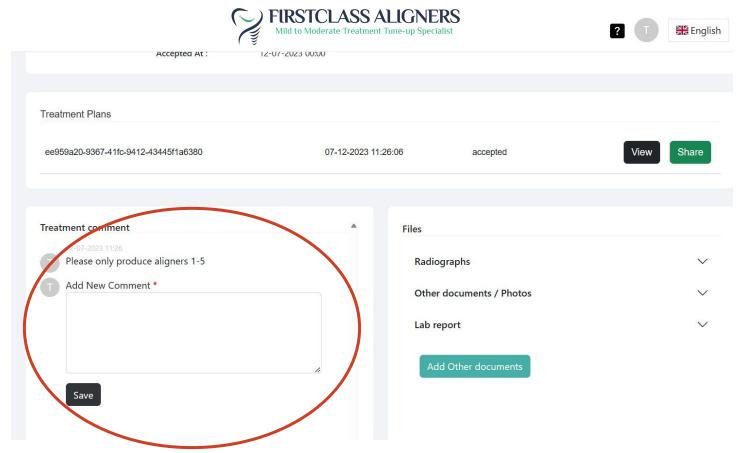
Your Team



Click Accept in order to confirm the Treatment plan



Confirm the production of aligners

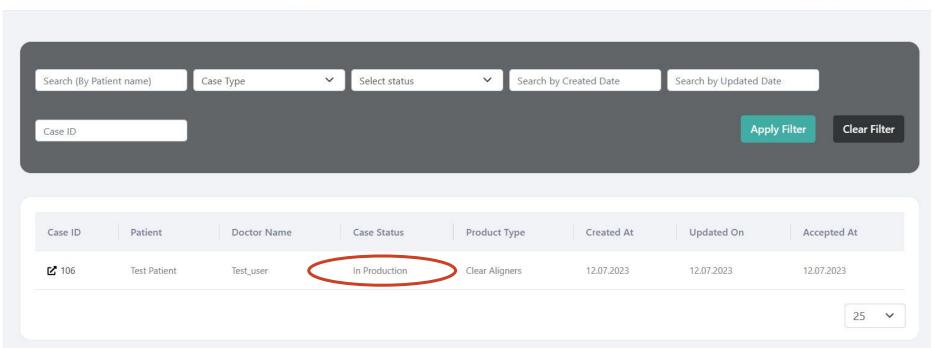


If you would like to ask questions or add comments regarding the case, you can use the comment section. You will receive a reply within 24 hours. Also modification requests can be done there.

Status Update

English





Once the case is confirmed the status will change from "in planning" to "in production" and eventually into "case shipped". You will receive an email notification when the case is shipped.